

Prime Number Races

Author(s): Andrew Granville and Greg Martin

Source: The American Mathematical Monthly, Vol. 113, No. 1 (Jan., 2006), pp. 1-33

Published by: Mathematical Association of America

Stable URL: http://www.jstor.org/stable/27641834

Accessed: 24/03/2010 21:18

Your use of the JSTOR archive indicates your acceptance of JSTOR's Terms and Conditions of Use, available at <a href="http://www.jstor.org/page/info/about/policies/terms.jsp">http://www.jstor.org/page/info/about/policies/terms.jsp</a>. JSTOR's Terms and Conditions of Use provides, in part, that unless you have obtained prior permission, you may not download an entire issue of a journal or multiple copies of articles, and you may use content in the JSTOR archive only for your personal, non-commercial use.

Please contact the publisher regarding any further use of this work. Publisher contact information may be obtained at <a href="http://www.jstor.org/action/showPublisher?publisherCode=maa">http://www.jstor.org/action/showPublisher?publisherCode=maa</a>.

Each copy of any part of a JSTOR transmission must contain the same copyright notice that appears on the screen or printed page of such transmission.

JSTOR is a not-for-profit service that helps scholars, researchers, and students discover, use, and build upon a wide range of content in a trusted digital archive. We use information technology and tools to increase productivity and facilitate new forms of scholarship. For more information about JSTOR, please contact support@jstor.org.



Mathematical Association of America is collaborating with JSTOR to digitize, preserve and extend access to The American Mathematical Monthly.

# **Prime Number Races**

## **Andrew Granville and Greg Martin**

1. INTRODUCTION. There's nothing quite like a day at the races.... The quickening of the pulse as the starter's pistol sounds, the thrill when your favorite contestant speeds out into the lead (or the distress if another contestant dashes out ahead of yours), and the accompanying fear (or hope) that the leader might change. And what if the race is a marathon? Maybe one of the contestants will be far stronger than the others, taking the lead and running at the head of the pack for the whole race. Or perhaps the race will be more dramatic, with the lead changing again and again for as long as one cares to watch.

Our race involves the odd prime numbers, separated into two teams depending on the remainder when they are divided by 4:

Mod 4 Race, Team 3: 03, 07, 11, 19, 23, 31, 43, 47, 59, 67, 71, 79, 83, ...

Mod 4 Race, Team 1: 05, 13, 17, 29, 37, 41, 53, 61, 73, 89, 93, 97, ...

In this Mod 4 Race,<sup>1</sup> Team 3 contains the primes of the form 4n + 3, and Team 1 contains the primes of the form 4n + 1. The Mod 4 Race has just two contestants and is quite some marathon because it goes on forever! From the data just presented it appears that Team 3 is always in the lead; that is, up to any given point, there seem to be at least as many primes of the form 4n + 3 as there are primes of the form 4n + 1. Further data seems to confirm our initial observations:

**Table 1.** The number of primes of the form 4n + 1 and 4n + 3 up to x.

| x       | Number of primes $4n + 3$ up to $x$ | Number of primes $4n + 1$ up to $x$ |
|---------|-------------------------------------|-------------------------------------|
| 100     | 13                                  | 11                                  |
| 200     | 24                                  | 21                                  |
| 300     | 32                                  | 29                                  |
| 400     | 40                                  | 37                                  |
| 500     | 50                                  | 44                                  |
| 600     | 57                                  | 51                                  |
| 700     | 65                                  | 59                                  |
| 800     | 71                                  | 67                                  |
| 900     | 79                                  | 74                                  |
| 1000    | 87                                  | 80                                  |
| 2000    | 155                                 | 147                                 |
| 3000    | 218                                 | 211                                 |
| 4000    | 280                                 | 269                                 |
| 5000    | 339                                 | 329                                 |
| 6000    | 399                                 | 383                                 |
| 7000    | 457                                 | 442                                 |
| 8000    | 507                                 | 499                                 |
| 9000    | 562                                 | 554                                 |
| 10,000  | 619                                 | 609                                 |
| 20,000  | 1136                                | 1125                                |
| 50,000  | 2583                                | 2549                                |
| 100,000 | 4808                                | 4783                                |

<sup>&</sup>lt;sup>1</sup>The integers in the arithmetic progression qn + a are often called the integers "congruent to a modulo q," and thus we have the "Mod q Races."

Even in this extended data, the race remains close, but Team 3 always seems to maintain a narrow lead. This phenomenon was first observed in a letter written by Tchébychev to M. Fuss on 23 March 1853:

There is a notable difference in the splitting of the prime numbers between the two forms 4n + 3, 4n + 1: the first form contains a lot more than the second.

This bias is perhaps unexpected in light of an important result in analytic number theory known as "the prime number theorem for arithmetic progressions." This theorem tells us that the primes tend to be equally split amongst the various forms qn + a with gcd(a, q) = 1 for any given modulus q. More precisely, we know that for two such eligible values a and b,

$$\frac{\#\{\text{primes } qn + a \le x\}}{\#\{\text{primes } qn + b \le x\}} \to 1 \quad (\text{as } x \to \infty). \tag{1}$$

This limit does not help us to predict who will win the Mod q Race.<sup>3</sup> In fact this asymptotic result, the prime number theorem for arithmetic progressions, does not inform us about any of the fine details of these prime number counts, so neither verifies nor contradicts our observation that Team 3 seems to be always ahead of Team 1.

It's time to come clean: we cheated in how we presented the data in Table 1. If we take the trouble to look at the counts of Teams 1 and 3 for every value of x, not just the ones listed in the table, we find that occasionally there is some drama to this race, in that from time to time Team 1 takes the lead, but then only briefly.

Team 1 takes the lead for the first time at prime 26,861. However, since 26,863 is also prime, Team 3 draws even and then takes back the lead until Team 1 bolts ahead again at 616,841 and at various numbers until 633,798. Team 3 then regains the lead until Team 1 surges ahead again at 12,306,137 and at various numbers up to 12,382,326. Team 3 then takes back the lead until Team 1 gets ahead again at 951,784,481 and at various numbers until 952,223,506. Team 3 then retakes the lead until Team 1 seizes it back at 6,309,280,697 and at various numbers below 6,403,150,362. Team 3 then grabs the lead until Team 1 charges to the front at 18,465,126,217 and at various numbers until 19,033,524,538. Team 3 then reassumes the lead and holds on to it until at least twenty billion.

So there are, from time to time, more primes of the form 4n + 1 than of the form 4n + 3, but this lead is held only very briefly and then relinquished for a long stretch. Nonetheless, given this data, one might guess that 4n + 1 will occasionally take the lead as we continue to watch this marathon. Indeed this is the case, as Littlewood discovered in 1914 [18]:

**Theorem (J.E. Littlewood, 1914).** There are arbitrarily large values of x for which there are more primes of the form 4n + 1 up to x than primes of the form 4n + 3. In fact, there are arbitrarily large values of x for which

$$\#\{\text{primes } 4n + 1 \le x\} - \#\{\text{primes } 4n + 3 \le x\} \ge \frac{1}{2} \frac{\sqrt{x}}{\ln x} \ln \ln \ln x.$$
 (2)

<sup>&</sup>lt;sup>2</sup>Note that this restriction is necessary, since every integer of the form qn + a is divisible by the greatest common divisor of a and q, hence cannot be prime (except possibly for a single value n) if gcd(a, q) > 1.

<sup>&</sup>lt;sup>3</sup> If the ratio #{primes  $4n + 3 \le x$ }/#{primes  $4n + 1 \le x$ } converged to a number greater than 1 as  $x \to \infty$ , then we would know that #{primes  $4n + 3 \le x$ } > #{primes  $4n + 1 \le x$ } for all sufficiently large x, so that in the long run Team 3 would always be ahead of Team 1. If it converged to a number less than 1 then, in the long run, Team 1 would always be ahead of Team 3.

At first sight, this seems to be the end of the story. However, after seeing how infrequently Team 1 manages to hold on to the lead, it is hard to put to rest the suspicion that Team 3 is in the lead "most of the time," that usually there are more primes of the form 4n + 3 up to x than there are of the form 4n + 1, despite Littlewood's result. In 1962, Knapowski and Turán made a conjecture that is consistent with Littlewood's result but also bears out Tchébychev's observation:

**Conjecture.** As  $X \to \infty$ , the percentage of integers  $x \le X$  for which there are more primes of the form 4n + 3 up to x than of the form 4n + 1 goes to 100%.

This conjecture may be paraphrased as "Tchébychev was correct almost all of the time." Let's reconsider our data in terms of this conjecture by giving, for X in various ranges, the maximum percentage of values of  $x \le X$  for which there are more primes of type 4n + 1 with  $4n + 1 \le x$  than of type 4n + 3:

| For X in the range  | Maximum percentage of such $x \le X$ |
|---------------------|--------------------------------------|
| 0-26,860            | 0%                                   |
| 0-500,000           | 0.01%                                |
| $0-10^7$            | 2.6%                                 |
| $10^7 - 10^8$       | .6%                                  |
| $10^8 - 10^9$       | .1%                                  |
| $10^9 - 10^{10}$    | 1.6%                                 |
| $10^{10} - 10^{11}$ | 2.8%                                 |

Does this persuade you that the Knapowski-Turán conjecture is likely to be true? Is the percentage in the right column going to 0 as the values of x get larger? The percentages are evidently very low, but it is not obvious from this limited data that they are tending towards 0. There was a wonderful article in this MONTHLY by Richard Guy some years ago, entitled "The Law of Small Numbers" [11], in which Guy pointed out several fascinating phenomena that are "evident" for small integers yet disappear when one examines bigger integers. Could this be one of those phenomena?

Another prime race: primes of the form 3n + 2 and 3n + 1. There are races between sequences of primes other than that between primes of the forms 4n + 3 and 4n + 1. For example, the Mod 3 Race is between primes of the form 3n + 2 and primes of the form 3n + 1. The race begins as follows:

Mod 3 Race, Team 2: 02, 05, 11, 17, 23, 29, 41, 47, 53, 59, 71, 83, 89, ...

Mod 3 Race, Team 1: 07, 13, 19, 31, 37, 43, 61, 67, 73, 79, 97, ...

In this race Team 2 dashes out to an early lead that it holds on to; that is, there seems always to be at least as many primes of the form 3n + 2 up to x as there are primes of the form 3n + 1. In fact Team 2 stays in the lead up to ten million and beyond (see Table 2).<sup>4</sup>

 $<sup>^4</sup>$ And this time we didn't cheat—Team  $^1$  does not get the lead at some intermediate value of x that we have not recorded in the table.

**Table 2.** The column labeled "Team j" contains the number of primes of the form 3n + j up to x.

| x     | Team 2 | Team 1 | x        | Team 2 | Team 1 |
|-------|--------|--------|----------|--------|--------|
| 100   | 13     | 11     | 30000    | 1634   | 1610   |
| 200   | 24     | 21     | 40000    | 2113   | 2089   |
| 300   | 33     | 28     | 50000    | 2576   | 2556   |
| 400   | 40     | 37     | 60000    | 3042   | 3014   |
| 500   | 49     | 45     | 70000    | 3491   | 3443   |
| 600   | 58     | 50     | 80000    | 3938   | 3898   |
| 700   | 65     | 59     | 90000    | 4374   | 4338   |
| 800   | 71     | 67     | 100000   | 4807   | 4784   |
| 900   | 79     | 74     | 200000   | 8995   | 8988   |
| 1000  | 87     | 80     | 300000   | 13026  | 12970  |
| 2000  | 154    | 148    | 400000   | 16967  | 16892  |
| 3000  | 222    | 207    | 500000   | 20804  | 20733  |
| 4000  | 278    | 271    | 600000   | 24573  | 24524  |
| 5000  | 338    | 330    | 700000   | 28306  | 28236  |
| 6000  | 398    | 384    | 800000   | 32032  | 31918  |
| 7000  | 455    | 444    | 900000   | 35676  | 35597  |
| 8000  | 511    | 495    | 1000000  | 39266  | 39231  |
| 9000  | 564    | 552    | 2000000  | 74520  | 74412  |
| 10000 | 617    | 611    | 5000000  | 174322 | 174190 |
| 20000 | 1137   | 1124   | 10000000 | 332384 | 332194 |

Perhaps our experience with the Mod 4 Race makes you skeptical that Team 2 always dominates in this Mod 3 Race. If so, you are right to be skeptical because Littlewood's 1914 paper also applies to this race: there are arbitrarily large values of x for which there are more primes of the form 3n + 1 up to x than primes of the form 3n + 2. (An inequality analogous to (2) also holds for this race.) Therefore Team 1 takes the lead from Team 2 infinitely often, but where is the first such value for x? We know it is beyond ten million, and in fact Team 1 first takes the lead at x = 608,981,813,029. This was discovered on Christmas Day of 1976 by Bays and Hudson. It seems that Team 2 dominates in the Mod 3 Race even more than Team 3 dominates in the Mod 4 Race!

Another prime race: the last digit of a prime. Having heard that "Team 2 retains the lead . . ." for over a half-a-trillion consecutive values of x, you might have grown bored with your day at the races. So let's move on to a race in which there are more competitors, perhaps making it less likely that one will so dominate. One popular fourway race is between the primes that end in 1, those that end in 3, those that end in 7, and those that end in 9 (Table 3).

**Table 3.** The columns labeled "Last digit j" contain the primes of the form 10n + j up to 100 and between 100 and 200, respectively.

| Last Digit: | 1  | 3  | 7  | 9  | Last digit: | 1   | 3   | 7   | 9   |
|-------------|----|----|----|----|-------------|-----|-----|-----|-----|
|             |    | 3  | 7  |    |             | 101 | 103 | 107 | 109 |
|             | 11 | 13 | 17 | 19 |             |     | 113 |     |     |
|             |    | 23 |    | 29 |             |     |     | 127 |     |
|             | 31 |    | 37 |    |             | 131 |     | 137 | 139 |
|             | 41 | 43 | 47 |    |             |     |     |     | 149 |
|             |    | 53 |    | 59 |             | 151 |     | 157 |     |
|             | 61 |    | 67 |    |             |     | 163 | 167 |     |
|             | 71 | 73 |    | 79 |             |     | 173 |     | 179 |
|             |    | 83 |    | 89 |             | 181 |     |     |     |
|             |    |    | 97 |    |             | 191 | 193 | 197 | 199 |
| Total       | 5  | 7  | 6  | 5  | Total       | 10  | 12  | 12  | 10  |

On this limited evidence it seems that the two teams in the middle lanes are usually ahead. However, let us examine the data in Table 4 before making any bets:

| x         | Last Digit 1 | Last Digit 3 | Last Digit 7 | Last Digit 9 |
|-----------|--------------|--------------|--------------|--------------|
| 100       | 5            | 7            | 6            | 5            |
| 200       | 10           | 12           | 12           | 10           |
| 500       | 22           | 24           | 24           | 23           |
| 1000      | 40           | 42           | 46           | 38           |
| 2000      | 73           | 78           | 77           | 73           |
| 5000      | 163          | 172          | 169          | 163          |
| 10,000    | 306          | 310          | 308          | 303          |
| 20,000    | 563          | 569          | 569          | 559          |
| 50,000    | 1274         | 1290         | 1288         | 1279         |
| 100,000   | 2387         | 2402         | 2411         | 2390         |
| 200,000   | 4478         | 4517         | 4503         | 4484         |
| 500,000   | 10386        | 10382        | 10403        | 10365        |
| 1,000,000 | 19617        | 19665        | 19621        | 19593        |

**Table 4.** The column labeled "Last digit j" contains the number of primes of the form 10n + j up to x.

Except for a brief surge by Team 1 ahead of Team 3 around x = 500,000, it does appear that the two teams in the middle lanes continue to share the lead.

After watching these races for a while, we begin to get the sense that each race is somewhat predictable—not the tiny details, perhaps, but the large-scale picture. If we were to watch a similar race (the Mod q Race for some number q other than 4 or 3 or 10), we might expect that some of the teams would be much stronger overall than others. But how could we predict which ones, without watching for so long that everybody around us would already be placing their bets on those same teams?

Before we can hope to understand which team has the most primes most often, we need to appreciate how those prime counts behave in the first place. And before we can hope to understand the number of primes up to x of the form qn + a (for given a and q), we should start by knowing how many primes there are up to x. This was perhaps the single most important question in nineteenth-century number theory, a question that continued to engage researchers throughout the twentieth century and is still jealously guarding most of its secrets from us today.

### 2. WHAT DO WE KNOW ABOUT THE COUNT OF PRIMES UP TO x?

Although questions in number theory were not always mathematically *en vogue*, by the middle of the nineteenth century the problem of counting primes had attracted the attention of well-respected mathematicians such as Legendre, Tchébychev, and the prodigious Gauss. Although the best rigorous results of this time were due to Tchébychev, the prediction of Gauss eventually led to a better understanding of prime number races.

A query about the frequency with which primes occur elicited the following response:

I pondered this problem as a boy, and determined that, at around x, the primes occur with density  $1/\ln x$ .—C. F. Gauss (letter to Encke, 24 December 1849)

This remark of Gauss can be interpreted as predicting that

#{primes 
$$\leq x$$
}  $\approx \sum_{n=2}^{[x]} \frac{1}{\ln n} \approx \int_2^x \frac{dt}{\ln t} = \text{Li}(x).$ 

Table 5 compares Gauss's prediction<sup>5</sup> with the most recent count of the number of primes up to x. (We write "Overcount" to denote  $\text{Li}(x) - \pi(x)$  rounded down to the nearest integer, which is the difference between Gauss's prediction Li(x) and the function  $\pi(x)$ , the true number of primes up to x.)

| x         | $\pi(x) = \#\{\text{primes } \le x\}$ | Overcount: $Li(x) - \pi(x)$ |
|-----------|---------------------------------------|-----------------------------|
| 108       | 5761455                               | 753                         |
| $10^{9}$  | 50847534                              | 1700                        |
| $10^{10}$ | 455052511                             | 3103                        |
| $10^{11}$ | 4118054813                            | 11587                       |
| $10^{12}$ | 37607912018                           | 38262                       |
| $10^{13}$ | 346065536839                          | 108970                      |
| 1014      | 3204941750802                         | 314889                      |
| $10^{15}$ | 29844570422669                        | 1052618                     |
| $10^{16}$ | 279238341033925                       | 3214631                     |
| $10^{17}$ | 2623557157654233                      | 7956588                     |
| $10^{18}$ | 24739954287740860                     | 21949554                    |
| $10^{19}$ | 234057667276344607                    | 99877774                    |
| $10^{20}$ | 2220819602560918840                   | 222744643                   |
| $10^{21}$ | 21127269486018731928                  | 597394253                   |
| $10^{22}$ | 201467286689315906290                 | 1932355207                  |

**Table 5.** Primes up to various x, and the overcount in Gauss's prediction.

We can make several observations from these overcounts. First notice that the width of the last column is always approximately half the width of the middle column. In other words, the overcount seems to be about the square root of the main term  $\pi(x)$  itself. Also the error term seems always to be positive, so we might guess that

$$0 < \operatorname{Li}(x) - \pi(x) < \sqrt{\pi(x)}$$

for all x. In fact the overcount appears to be monotonically increasing, which suggests that we might be able to better approximate  $\pi(x)$  by subtracting some smooth secondary term from the approximating function Li(x), a question we shall return to later. But, for now, let's get back to the races. . . .

The function Li(x) does not count primes, but it does seem to stay close to  $\pi(x)$ , always remaining just in the lead. So for the race between Li(x) and  $\pi(x)$ , we can ask: Will Li(x) retain the lead forever? Littlewood's amazing result [18] applies here too:

**Theorem (Littlewood).** There are arbitrarily large values of x for which  $\pi(x) > \text{Li}(x)$ , that is, for which

$$\#\{\text{primes } \le x\} > \int_2^x \frac{dt}{\ln t}.$$

So what is the smallest  $x_1$  for which  $\pi(x_1) > \text{Li}(x_1)$ ? Skewes obtained an upper bound for  $x_1$  from Littlewood's proof, though not a particularly accessible bound. Skewes proved in 1933 that

$$x_1 < 10^{10^{10^{10^{34}}}},$$

<sup>&</sup>lt;sup>5</sup>In fact, Legendre made a similar though less accurate "prediction" some years before Gauss.

and to do even this he needed to make a significant assumption. Skewes assumed the truth of the "Riemann Hypothesis," a conjecture that we shall discuss a little later. For a long time, this "Skewes' number" was known as the largest number to which any "interesting" mathematical meaning could be ascribed. Skewes later gave an upper bound that did not depend on any unproved assumption, though at the cost of making the numerical estimate marginally more monstrous, and several improvements have been made since then:

Skewes (1955):  $x_1 < 10^{10^{10^{10000}}}$ 

Lehman (1966):  $x_1 < 2 \times 10^{1165}$ 

te Riele (1987):  $x_1 < 6.658 \times 10^{370}$ 

Bays and Hudson (1999):  $x_1 < 1.3982 \times 10^{316}$ 

As we shall discuss later, Bays and Hudson give compelling reasons to believe that  $x_1$  is actually some integer close to  $1.3982 \times 10^{316}$ . This is an extraordinary claim! We can only compute prime counts up to around  $x = 10^{22}$  with our current technology and algorithms, and no significant improvements to this are foreseen. So how can they make such a prediction of the enormous value of  $x_1$ , when this prediction is so far beyond the point where we can ever hope to compute  $\pi(x)$  directly?

We shall explain this later. One thought though: if the first number x for which  $\pi(x)$  pulls ahead of Li(x) is so large, then surely the numbers x for which  $\pi(x) > \text{Li}(x)$  are even scarcer than the corresponding "underdog" numbers in the races we examined earlier!

Accurately estimating the count of primes. Up to the middle of the nineteenth century, every approach to estimating  $\pi(x) = \#\{\text{primes} \le x\}$  was relatively direct, based either upon elementary number theory and combinatorial principles or upon the theory of quadratic forms. In 1859, however, the great geometer Riemann took up the challenge of counting the primes in a very different way. He wrote only one paper that could be classified under the heading "number theory," but that one short memoir has had an impact lasting nearly a century and a half already, and its ideas helped to define the subject we now call analytic number theory.

Riemann's memoir described a surprising approach to the problem, an approach using the theory of complex analysis, which was at that time still very much a developing subject.<sup>6</sup> This new approach of Riemann seemed to stray far away from the realm in which the original problem lived. However, it had two key features:

- it was a potentially practical way to settle the question once and for all;
- it made predictions that were similar, though not identical, to the Gauss prediction.

In fact, as we shall see, it suggested a secondary term to compensate somewhat for the overcount we saw in the data in Table 5.

Riemann's method is too complicated to describe in its entirety here, but we extract from it what we need to better understand the prime count  $\pi(x)$ . To begin, we take the key prediction from Riemann's memoir and restate it in entirely elementary language:

$$lcm[1, 2, 3, ..., x] \approx e^x \text{ (as } x \to \infty).$$

<sup>&</sup>lt;sup>6</sup>Indeed, Riemann's memoir on this number-theoretic problem was a significant factor in the development of the theory of analytic functions, notably their global aspects.

Now one can easily verify that

$$\left(\prod_{p\leq x} p\right) \times \left(\prod_{p^2 \leq x} p\right) \times \left(\prod_{p^3 \leq x} p\right) \times \dots = \operatorname{lcm}[1, 2, 3, \dots, x],$$

since the power of any prime p that divides the integer on either side of the equation is precisely the largest power of p not exceeding x. Combining this identity with the preceding approximation and taking natural logarithms of both sides, we obtain

$$\left(\sum_{p \le x} \ln p\right) + \left(\sum_{p^2 \le x} \ln p\right) + \left(\sum_{p^3 \le x} \ln p\right) + \dots \approx x$$

as  $x \to \infty$ .

Notice that the primes in the first sum are precisely the primes counted by  $\pi(x)$ , the primes in the second sum are precisely the primes counted by  $\pi(\sqrt{x})$ , and so on. A technique called partial summation allows us to "take care of" the  $\ln p$  summand (which is analogous to using integration by parts to take care of a  $\ln x$  factor in an integrand). When partial summation is applied to the last approximation, the result is

$$\pi(x) + \frac{1}{2}\pi(x^{1/2}) + \frac{1}{3}\pi(x^{1/3}) + \dots \approx \int_2^x \frac{dt}{\ln t} = \text{Li}(x).$$

If we "solve for  $\pi(x)$ " in an appropriate way, we find the equivalent form

$$\pi(x) \approx \operatorname{Li}(x) - \frac{1}{2}\operatorname{Li}(x^{1/2}) + \cdots$$

Hence Riemann's method yields the same prediction as Gauss's, yet it yields something extra—namely, it predicts a secondary term that will hopefully compensate for the overcount that we witnessed in the Gauss prediction. Let's review the data and see how Riemann's prediction fares. "Riemann's overcount" refers to  $\text{Li}(x) - \frac{1}{2}\text{Li}(\sqrt{x}) - \pi(x)$ , while "Gauss's overcount" refers to  $\text{Li}(x) - \pi(x)$  as before (Table 6):

**Table 6.** Primes up to various x, and Gauss's and Riemann's predictions.

| x         | $\#\{\text{primes } \leq x\}$ | Gauss's overcount | Riemann's overcount |
|-----------|-------------------------------|-------------------|---------------------|
| 108       | 5761455                       | 753               | 131                 |
| $10^{9}$  | 50847534                      | 1700              | -15                 |
| $10^{10}$ | 455052511                     | 3103              | -1711               |
| $10^{11}$ | 4118054813                    | 11587             | -2097               |
| $10^{12}$ | 37607912018                   | 38262             | -1050               |
| $10^{13}$ | 346065536839                  | 108970            | -4944               |
| $10^{14}$ | 3204941750802                 | 314889            | -17569              |
| $10^{15}$ | 29844570422669                | 1052618           | 76456               |
| $10^{16}$ | 279238341033925               | 3214631           | 333527              |
| $10^{17}$ | 2623557157654233              | 7956588           | -585236             |
| $10^{18}$ | 24739954287740860             | 21949554          | -3475062            |
| $10^{19}$ | 234057667276344607            | 99877774          | 23937697            |
| $10^{20}$ | 2220819602560918840           | 222744643         | -4783163            |
| $10^{21}$ | 21127269486018731928          | 597394253         | -86210244           |
| $10^{22}$ | 201467286689315906290         | 1932355207        | -126677992          |

Riemann's prediction does seem to be a little better than that of Gauss, although not a lot better. However, the fact that the error in Riemann's prediction takes both positive and negative values suggests that this might be about the best we can do.

Going back to the key prediction from Riemann's memoir, we can calculate some data to test its accuracy:

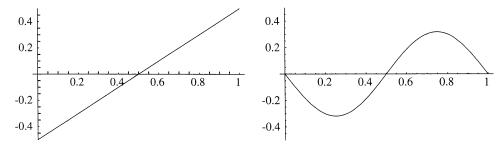
| x       | Nearest integer to $ln(lcm[1, 2, 3,, x])$ | Difference |
|---------|---|------------|
| 100     | 94  | -6         |
| 1000    | 997                                       | -3         |
| 10000   | 10013                                     | 13         |
| 100000  | 100052                                    | 57         |
| 1000000 | 999587                                    | -413       |

Riemann's prediction has been made more precise over the years, and it can now be expressed very explicitly as

$$|\ln(\text{lcm}[1, 2, \dots, x]) - x| \le 2\sqrt{x} \ln^2 x$$

when  $x \ge 100$ . In fact, this inequality is equivalent<sup>7</sup> to the celebrated *Riemann Hypothesis*, perhaps the most prominent open problem in mathematics. The Riemann Hypothesis is an assertion, proposed by Riemann in his memoir and still unproved, about the zeros of a certain function from complex analysis that is intimately connected with the distribution of primes. To try to give some idea of what Riemann did to connect the two seemingly unrelated areas of number theory and complex analysis, we need to talk about writing functions as combinations of "waves."

**Doing the wave.** You have probably wondered what "radio waves" and "sound waves" have to do with waves. Sounds don't usually seem to be very "wavy," but rather are fractured, broken up, stopping and starting and changing abruptly. So what's the connection? The idea is that all sounds can be converted into a sum of waves. For example, let's imagine that our "sound" is represented by the gradually ascending line  $y = x - \frac{1}{2}$ , considered on the interval  $0 \le x \le 1$ , which is shown in the first graph of Figure 1.

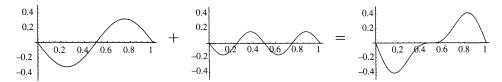


**Figure 1.** The line  $y = x - \frac{1}{2}$  and the wave  $y = -\frac{1}{\pi} \sin 2\pi x$ 

If we try to approximate this with a "wave," we can come pretty close in the middle of the line using the function  $y = -\frac{1}{\pi}\sin(2\pi x)$ . However, as we see in the second graph of Figure 1, the approximation is rather poor when x < 1/4 or x > 3/4.

<sup>&</sup>lt;sup>7</sup>As is  $|\text{Li}(x) - \pi(x)| \le \sqrt{x} \ln x$  when  $x \ge 3$ .

How can we improve this approximation? The idea is to "add" a second wave to the first, this second wave going through two complete cycles over the interval [0, 1] rather than only one cycle. This corresponds to hearing the sound of the two waves at the same time, superimposed; mathematically, we literally add the two functions together. As it turns out, adding the function  $y = -\frac{1}{2\pi} \sin(4\pi x)$  makes the approximation better for a range of x-values that is quite a bit larger than the range of good approximation we obtained with one wave, as we see in Figure 2.



**Figure 2.** Adding the wave  $y = -\frac{1}{2\pi} \sin 4\pi x$  to the wave  $y = -\frac{1}{\pi} \sin 2\pi x$ .

We can continue in this way, adding more and more waves that go through three, four, or five complete cycles in the interval, and so on, to get increasingly better approximations to the original straight line. The approximation we get by using one hundred superimposed waves is really quite good, except near the endpoints 0 and 1.

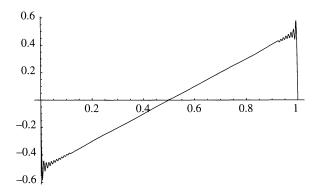


Figure 3. The sum of one hundred carefully chosen waves.

If we were to watch these one hundred approximations being built up one additional wave at a time, we would quickly be willing to wager that the more waves we allowed ourselves, the better the resulting approximation would be, perhaps becoming as accurate as could ever be hoped for. As long as we allow a tiny bit of error in the approximation (and shut our eyes to what happens very near the endpoints), we can in fact construct a sufficiently close approximation if we use enough waves. However, to get a "perfect" copy of the original straight-line, we would need to use infinitely many sine waves—more precisely, the ones on the right-hand side of the formula

$$x - \frac{1}{2} = -2\sum_{n=1}^{\infty} \frac{\sin(2\pi nx)}{2\pi n},$$

which can be shown to hold whenever 0 < x < 1. (We can read off, in the n = 1 and n = 2 terms of this sum, the two waves that we chose for Figures 1 and 2.) This formula is not of much practical use, since we can't really transmit infinitely many waves at once—but it's a gorgeous formula nonetheless!

In general, for any function f(x) defined on the interval [0, 1] that is not "too irregular," we can find numbers  $a_n$  and  $b_n$  such that f(x) can be written as a sum of trigonometric functions, namely,

$$f(x) = a_0 + \sum_{n=1}^{\infty} (a_n \cos(2\pi nx) + b_n \sin(2\pi nx)).$$

This formula, together with a way to calculate the coefficients  $a_n$  and  $b_n$ , is one of the key identities from "Fourier analysis," and it and its many generalizations are the subject of the field of mathematics known as harmonic analysis. In terms of waves, the numbers  $2\pi n$  are the "frequencies" of the various component waves (controlling how fast they go through their cycles), while the coefficients  $a_n$  and  $b_n$  are their "amplitudes" (controlling how far up and down they go).

**Riemann's revolutionary formula.** Riemann's idea can be simply, albeit rather surprisingly, phrased in the following terms:

Try counting the primes as a sum of waves.

The precise formula he proposed is a bit too technical for this article, but we can get a good sense of it from the following approximation when x is large. This formula, while widely believed to be correct, has not yet been proved to be true.

$$\frac{\int_{2}^{x} \frac{dt}{\ln t} - \#\{\text{primes } \leq x\}}{\sqrt{x}/\ln x} \approx 1 + 2 \sum_{\substack{\text{all real numbers } \gamma > 0 \\ \text{such that } \frac{1}{2} + i\gamma \\ \text{is a zero of } \zeta(s)}} \frac{\sin(\gamma \ln x)}{\gamma}.$$
 (3)

The numerator of the left-hand side of this formula is the error term when comparing the Gauss prediction Li(x) with the actual count  $\pi(x)$  for the number of primes up to x. We saw earlier that the overcounts seemed to be roughly the size of the square root of x, so the denominator  $\sqrt{x}/\ln x$  appears to be an appropriate thing to divide through by. The right side of the formula bears much in common with our formula for x-1/2. It is a sum of sine functions, with the numbers  $\gamma$  employed in two different ways in place of  $2\pi n$ : each  $\gamma$  is used inside the sine (as the "frequency"), and the reciprocal of each  $\gamma$  forms the coefficient of the sine (as the "amplitude"). We even get the same factor of 2 in each formula. However, the numbers  $\gamma$  here are much more subtle than the straightforward numbers  $2\pi n$  in the corresponding formula for x-1/2.

The Riemann zeta-function  $\zeta(s)$  is defined as

$$\zeta(s) = \frac{1}{1^s} + \frac{1}{2^s} + \frac{1}{3^s} + \cdots$$

Here s is a complex number, which we write as  $s = \sigma + it$  when we want to refer to its real and imaginary parts  $\sigma$  and t separately. If s were a real number, we would know from first-year calculus that the series in the definition of  $\zeta(s)$  converges if and only if s > 1; that is, we can sum up the infinite series and obtain a finite, unique value. In a similar way, it can be shown that the series only converges for complex numbers s such that  $\sigma > 1$ . But what about when  $\sigma \le 1$ ? How do we get around the fact that the series does not sum up (that is, converge)?

11

Fortunately, there is a beautiful phenomenon in the theory of functions of a complex variable called *analytic continuation*. It tells us that functions that are originally defined only for certain complex numbers often have unique "sensible" definitions for other complex numbers. In this case, the definition of  $\zeta(s)$  as presented works only when  $\sigma > 1$ , but it turns out that analytic continuation allows us to define  $\zeta(s)$  for every complex number s other than s = 1 (see [26] for details).

This description of the process of analytic continuation looks disconcertingly magical. Fortunately, there is a quite explicit way to show how  $\zeta(\sigma+it)$  can be "sensibly" defined at least for the region where  $\sigma>0$ , an extension of the region  $(\sigma>1)$  where  $\zeta(s)$  is originally defined. For this, we start with the expression  $(1-2^{1-s})\zeta(s)$  and perform some sleight-of-hand manipulations:

$$(1 - 2^{1-s})\zeta(s) = \left(1 - \frac{2}{2^s}\right)\zeta(s) = \zeta(s) - \frac{2}{2^s}\zeta(s)$$

$$= \sum_{n \ge 1} \frac{1}{n^s} - 2\sum_{m \ge 1} \frac{1}{(2m)^s}$$

$$= \sum_{n \ge 1} \frac{1}{n^s} - 2\sum_{\substack{n \ge 1 \ n \text{ even}}} \frac{1}{n^s} = \sum_{\substack{m \ge 1 \ n \text{ odd}}} \frac{1}{m^s} - \sum_{\substack{n \ge 1 \ n \text{ even}}} \frac{1}{n^s}$$

$$= \left(\frac{1}{1^s} - \frac{1}{2^s}\right) + \left(\frac{1}{3^s} - \frac{1}{4^s}\right) + \left(\frac{1}{5^s} - \frac{1}{6^s}\right) + \cdots$$

Solving for  $\zeta(s)$ , we find that

$$\zeta(s) = \frac{1}{(1-2^{1-s})} \left\{ \left( \frac{1}{1^s} - \frac{1}{2^s} \right) + \left( \frac{1}{3^s} - \frac{1}{4^s} \right) + \left( \frac{1}{5^s} - \frac{1}{6^s} \right) + \cdots \right\}.$$

All of these manipulations were valid for complex numbers  $s = \sigma + it$  with  $\sigma > 1$ . However, it turns out that the infinite series in curly brackets actually converges whenever  $\sigma > 0$ . Therefore, we can take this last equation as the new "sensible" definition of the Riemann zeta-function on this larger domain. Note that the special number s = 1 causes the otherwise innocuous factor of  $1/(1-2^{1-s})$  to be undefined; the Riemann zeta-function intrinsically has a problem there, one that cannot be swept away with clever rearrangements of the infinite series.

Riemann's formula (3) depends on the zeros of the analytic continuation of  $\zeta(s)$ . The easiest zeros to identify are the negative even integers; that is

$$\zeta(-2) = 0, \zeta(-4) = 0, \zeta(-6) = 0, \dots,$$

which are called the "trivial zeros" of the zeta-function. It can be shown that any other complex zero  $\sigma + it$  of the zeta-function (that is, a number satisfying  $\zeta(\sigma + it) = 0$ ) must satisfy  $0 \le \sigma \le 1$ ; these more mysterious zeros of the zeta-function are called its "nontrivial zeros."

After some calculation,<sup>8</sup> Riemann observed that all of the nontrivial zeros of the zeta-function seem to lie on the line with equation Re(s) = 1/2. In other words, he

<sup>&</sup>lt;sup>8</sup>No reference to these calculations of Riemann appeared in the literature until Siegel discovered them in Riemann's personal, unpublished notes long after Riemann's death.

stated the remarkable hypothesis:

If 
$$\sigma + it$$
 is a complex number with  $0 \le \sigma \le 1$  and  $\zeta(\sigma + it) = 0$ , then  $\sigma = \frac{1}{2}$ .

This assertion, which nobody has yet managed to prove, is the famous "Riemann Hypothesis."

If the Riemann Hypothesis is in fact true, then we can write all the nontrivial zeros of the zeta-function in the form  $\rho = \frac{1}{2} + i\gamma$  (together with their conjugates  $\frac{1}{2} - i\gamma$ , since  $\zeta(\frac{1}{2} + i\gamma) = 0$  if and only if  $\zeta(\frac{1}{2} - i\gamma) = 0$ ), where  $\gamma$  is a positive real number. These are the mysterious numbers  $\gamma$  appearing in the formula (3), which holds if and only if the Riemann Hypothesis is true. There is a similar formula if the Riemann Hypothesis is false, but it is rather complicated and technically far less pleasant. The reason is that the coefficients  $1/\gamma$ , which are constants in (3), get replaced with functions of x. So we want the Riemann Hypothesis to hold because it leads to the simpler formula (3), and that formula is a delight. Indeed (3) is similar enough to the formulas for soundwaves for some experts to muse that (3) asserts that "the primes have music in them."

One might ask how we add up the infinite sum in (3)? Simple: add up by order of ascending  $\gamma$  values and it will work out.

Clever people have computed literally billions of zeros of  $\zeta(s)$ , and every single zero that has been computed does indeed satisfy  $\sigma=1/2$ . For example, the nontrivial zeros closest to the real axis are  $s=\frac{1}{2}+i\gamma_1$  and  $s=\frac{1}{2}-i\gamma_1$ , where  $\gamma_1\approx 14.1347\ldots$  We believe that the positive numbers  $\gamma$  occurring in the nontrivial zeros look more or less like random real numbers, in the sense that none of them is related to others by simple linear equations with integer coefficients (or even by more complicated polynomial equations with algebraic numbers as coefficients). However, since about all we know how to do is to approximate these nontrivial zeros numerically to a given accuracy, we cannot say much about the precise nature of the numbers  $\gamma$ .

**Prime race for**  $\pi(x)$  **versus Li**(x)**.** So, how do we use this variant on "Fourier analysis" to locate the smallest x for which

$$\#\{\text{primes } \leq x\} > \int_2^x \frac{dt}{\ln t}$$
?

The idea is to approximate

$$\frac{\operatorname{Li}(x) - \pi(x)}{\sqrt{x} / \ln x} = \frac{\int_2^x \frac{dt}{\ln t} - \#\{\text{primes } \le x\}}{\sqrt{x} / \ln x}$$

by using the formula (3). Just as we saw when approximating the function x-1/2, we expect to obtain a good approximation here simply by summing the formula on the right side of (3) over the first few zeros of  $\zeta(s)$  (that is, the smallest hundred, or thousand, or million values of  $\gamma$  with  $\zeta(\frac{1}{2}+i\gamma)=0$ , depending upon the level of accuracy that we want). In other words,

$$\frac{\int_{2}^{x} \frac{dt}{\ln t} - \#\{\text{primes } \leq x\}}{\sqrt{x}/\ln x} \approx 1 + 2 \sum_{\substack{\frac{1}{2} + i\gamma \text{ is a zero of } \zeta(s) \\ 0 < \gamma < T}} \frac{\sin(\gamma \ln x)}{\gamma},$$

where we can choose T to include however many zeros we want.

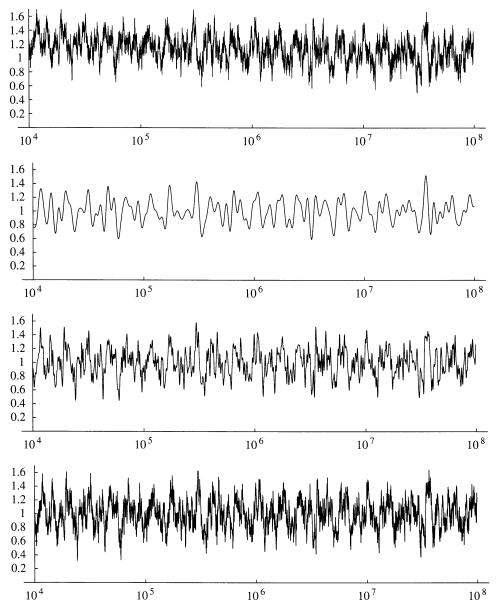


Figure 4. A graph of  $(\text{Li}(x) - \pi(x))/(\frac{1}{2}\text{Li}(\sqrt{x}))$ , followed by approximations using 10, 100, and 1000 zeros of  $\zeta(s)$ .

Figure 4 is a graph of the function  $(\text{Li}(x) - \pi(x))/(\frac{1}{2}\text{Li}(\sqrt{x}))$  as x runs from  $10^4$  to  $10^8$ , together with three graphs of approximations using the first 10, 100, and 1000 values of  $\gamma$ , respectively. We see that the approximations get better the more zeros we take.

Extensive computations of this type led Bays and Hudson to conjecture that the first time that  $\pi(x)$  surpasses Li(x) is at approximately  $1.3982 \times 10^{316}$ .

<sup>&</sup>lt;sup>9</sup>When x is large,  $\frac{1}{2}\text{Li}(\sqrt{x}) \approx \sqrt{x}/\ln x$ . We have preferred to use the latter expression because it consists of more familiar functions. However, when dealing with "small" values of x as in these graphs, using the function  $\frac{1}{2}\text{Li}(\sqrt{x})$  lets us highlight the similarities we want to exhibit.

**The Mod 4 Race.** In 1959, Shanks suggested studying the Mod 4 Race by drawing a histogram of the values of

$$\frac{\#\{\text{primes } 4n+3 \le x\} - \#\{\text{primes } 4n+1 \le x\}}{\sqrt{x}/\ln x}.$$
 (4)

Figure 5 displays such a histogram for the one thousand sample values x = 1000,  $2000, 3000, \dots, 10^6$ .

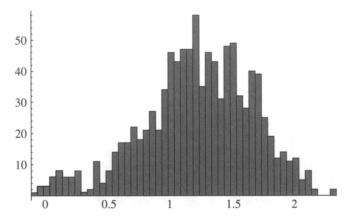


Figure 5. A histogram for the values of (4) at x = 1000k ( $1 \le k \le 1000$ ).

This histogram is suggestive: one might guess that if we incorporate more and more sample values, then the histogram will more and more resemble something like a bell-shaped curve centered at 1. Littlewood's result (2) implies that the tail does stretch out horizontally to  $\infty$  as more and more sample values are used, since the ratio in equation (4) will be at least as large as some constant multiple of  $\ln \ln \ln x$  for infinitely many values of x.<sup>10</sup> The infinite extent of the histogram is certainly not evident from figure 5, but this is not so surprising since, as Dan Shanks remarked in 1959 [24]:

 $\ln \ln \ln x$  goes to infinity with great dignity.

In (3) we saw how the difference between  $\pi(x)$  and Li(x) can be approximated by a sum of waves whose frequencies and amplitudes depend on the zeros of the Riemann zeta-function. To count primes up to x of the form 4n+1, or of the form 4n+3, or of any form qn+a with  $\gcd(a,q)=1$ , there is a formula analogous to (3) that depends on the zeros of *Dirichlet L-functions*, relatives of the Riemann zeta-function that also have natural though slightly more complicated definitions. For example, the Dirichlet L-function associated with the race between primes of the form 4n+3 and primes of the form 4n+1 is

$$L(s) = \frac{1}{1^s} - \frac{1}{3^s} + \frac{1}{5^s} - \frac{1}{7^s} + \dots$$

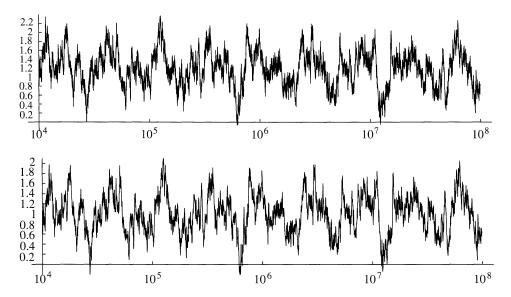
Note that this (and all other Dirichlet L-functions) converges for any  $s = \sigma + it$  with  $\sigma > 0$ . There is a lovely formula, analogous to (3), for the number of primes of the

 $<sup>^{10}</sup>$ In fact, Littlewood also proved the inequality with the two terms on the left-hand side reversed, so that the histogram stretches out to  $-\infty$  as well.

form qn + a up to x. This formula holds if and only if all of the zeros of these Dirichlet L-functions in the strip described by  $0 \le \text{Re}(s) \le 1$  satisfy Re(s) = 1/2. We call this assertion the *Generalized Riemann Hypothesis*. For example, if the Generalized Riemann Hypothesis is true for the function L(s) just defined, then we get the formula

$$\frac{\#\{\text{primes }4n+3\leq x\}-\#\{\text{primes }4n+1\leq x\}}{\sqrt{x}/\ln x}\approx 1+2\sum_{\substack{\text{Real numbers }\gamma>0\\\text{such that }\frac{1}{2}+i\gamma\\\text{is a zero of }L(s)}}\frac{\sin(\gamma\ln x)}{\gamma}.$$

Consequently, we can try to study the Mod 4 Race by computing the right-hand side of this formula, truncating to involve only a hundred or a thousand or a million zeros of L(s). Figure 6 shows how well such an approximation with 1000 zeros agrees with the actual data.



**Figure 6.** A graph of the function in (4) and an approximation using 1000 zeros of L(s).

The first three occasions that Team 1 takes the lead are clearly visible in both graphs (earlier we presented the exact values for which this happens). The convenient thing about the approximation is that the approximation doesn't become hopelessly more difficult to compute as x becomes large, unlike determining the precise count of primes. In 1999 Bays and Hudson used such approximations to predict further "sign changes" in (4) for x up to  $10^{1000}$ . The next two that they predicted were at approximately  $1.4898 \times 10^{12}$ , which was later found at 1,488,478,427,089, and at approximately  $9.3190 \times 10^{12}$ .

**3.** WHERE DO THESE BIASES COME FROM? We have observed several examples of prime number races and of biases that certain arithmetic progressions seem to have over others. Although we have seen that such bias can be calculated through complicated formulas like (3), this explanation is not easily understood, nor does it give us a feeling as to how we might predict, without an enormous computation, which

of two progressions typically dominates the other. Let's summarize the prime races we have seen so far and look for a pattern, hoping that we can find some short cut to making such predictions. We have seen that there seem to be, at least most of the time,

- more primes of the form 4n + 3 than of the form 4n + 1;
- more primes of the form 3n + 2 than of the form 3n + 1; and
- more primes of the forms 10n + 3 and 10n + 7 than of the forms 10n + 1 and 10n + 9.

Do you see a pattern? There's probably not enough data here to make a good guess. But let's check out one more four-way prime number race, this one with the forms 8n + 1, 8n + 3, 8n + 5, and 8n + 7 as the contestants (Table 7):

| x         | 8n + 1 | 8n + 3 | 8n + 5 | 8n + 7 |
|-----------|--------|--------|--------|--------|
| 1,000     | 37     | 44     | 43     | 43     |
| 2,000     | 68     | 77     | 79     | 78     |
| 5,000     | 161    | 168    | 168    | 171    |
| 10,000    | 295    | 311    | 314    | 308    |
| 20,000    | 556    | 571    | 569    | 565    |
| 50,000    | 1,257  | 1,295  | 1,292  | 1,288  |
| 100,000   | 2,384  | 2,409  | 2,399  | 2,399  |
| 200,000   | 4,466  | 4,495  | 4,511  | 4,511  |
| 500,000   | 10,334 | 10,418 | 10,397 | 10,388 |
| 1,000,000 | 19,552 | 19,653 | 19,623 | 19,669 |

**Table 7.** The number of primes of the form 8n + j for j = 1, 3, 5, and 7 up to various x.

This is a strange race, since the only clear pattern that emerges is that there seem to be

• more primes of the forms 8n + 3, 8n + 5, and 8n + 7 than of the form 8n + 1.

In fact, this is true for all x between 23 and  $10^6$ . But this "strangeness" should help students of number theory guess at a pattern, because such students know that all odd squares are of the form 8n + 1.<sup>11</sup>

During our discussion about lcm[1, 2, ..., n] and its connection with the prime number counting function  $\pi(x)$ , we saw that Riemann's prediction  $\pi(x) + \frac{1}{2}\#\{\text{primes } p \text{ with } p^2 \le x\}$  is what is best approximated by  $\int_2^x dt / \ln t$ . In other words, it is the squares of primes that "account" for the bias that Li(x) has over  $\pi(x)$  for most of the time.

These pieces of evidence<sup>12</sup> point to the squares of primes playing an important role in such biases. Let's check out the arithmetic progressions that the squares of primes belong to for the moduli already discussed in this section:

For any prime p not dividing 4,  $p^2$  is of the form 4n + 1.

For any prime p not dividing 3,  $p^2$  is of the form 3n + 1.

For any prime p not dividing 10,  $p^2$  is of the form 10n + 1 or 9.

For any prime p not dividing 8,  $p^2$  is of the form 8n + 1.

<sup>11</sup> Note that  $(2m-1)^2 = 8\binom{m}{2} + 1 \equiv 1 \pmod{8}$  for all odd integers 2m-1.

<sup>&</sup>lt;sup>12</sup>Admittedly somewhat circumstantial evidence.

Exactly right every time! It does seem that "typically" qn + a has fewer primes than qn + b if a is a square modulo q while b is not.

What is the phenomenon that we are actually observing? We have been observing some phenomena where there is a "typical" bias in favor of one arithmetic progression over another, that is, one "usual" leader in the prime number race. So far, though, we have not exhibited a precise description of this bias nor defined a number that measures how strong the bias is. In an earlier section, we stated Knapowski and Turán's 1962 conjecture: if we pick a very large number x "at random," then "almost certainly" there will be more primes of the form 4n + 3 up to x than there are primes of the form 4n + 1 up to x. (Obviously, such a conjecture can be generalized to the other prime races we considered.) However, the supporting evidence from our data was not entirely convincing. Indeed, by studying the explicit formula (3), Kaczorowski [14] and Sarnak [22], independently, showed that the Knapowski-Turán conjecture is false! In fact, the quantity

 $\frac{1}{X}$ #{ $x \le X$ : there are more primes of the form 4n + 3 up to x than of the form 4n + 1}

does not tend to any limit as  $X \to \infty$ , but instead fluctuates. This is not a very satisfying state of affairs, though it is feasible that we can't really say anything more: it could be that the phenomena we have observed are only true for "small numbers," and that the race looks truly "unbiased" when we go out far enough.

However, this turns out not to be the case. In 1994, Rubinstein and Sarnak made an inspired observation. After determining that one progression does not dominate the other for any fixed percentage of the time, so that that precise line of thinking seemed closed, Rubinstein and Sarnak said to themselves that perhaps the *obvious* way to count prime number races is not necessarily the *correct* way to count them, at least in this context. They observed that if you count things a little differently (in technical terms, "if you use a different measure"), then you get a much more satisfactory answer. Moreover, you get a whole panorama of results that explain all the observed phenomena in a way that feels very natural.

Sometimes in mathematics it is the simplest remark that is the key to unlocking a mystery, not the hard technical slog, and that was certainly the case for this question. The key idea of Rubinstein and Sarnak is not to count 1 for each integer  $x (\leq X)$  for which there are more primes of the form 4n + 3 up to x than of the form 4n + 1, but rather to count 1/x. Of course, the total sum  $\sum_{x \leq X} 1/x$  is not X, but approximately  $\ln X$ , so we need to scale with this instead. However, when we do so, we obtain a remarkable result [21]:

Theorem (Rubinstein and Sarnak, 1994). As  $X \to \infty$ ,

$$\frac{1}{\ln X} \sum_{\substack{x \le X \\ \text{There are more primes } 4n+3 \\ \text{than } 4n+1 \text{ up to } x}} \frac{1}{x} \longrightarrow .9959.\dots$$

In other words, with the appropriate method of measuring, Tchébychev was correct 99.59% of the time!

Moreover, their idea applies to all of the other prime number races that we have been discussing. For example, in the Mod 3 Race, we have

<sup>13&</sup>quot;Small" on an appropriate scale!

$$\frac{1}{\ln X} \sum_{\substack{x \le X \\ \text{There are more primes } 3n+2 \\ \text{than } 3n+1 \text{ up to } x}} \frac{1}{x} \longrightarrow .9990 \dots$$

as  $X \to \infty$ , so Team 1 has only about one chance in a thousand of being ahead of Team 3 at any given time, when we measure "being ahead" this way.

And what about the race between  $\pi(x)$  and Li(x)? Remember that we don't expect to find a counterexample until we get out to the huge value  $x \approx 1.3982 \times 10^{316}$ . In this case, Rubinstein and Sarnak showed that

$$\frac{1}{\ln X} \sum_{\substack{x \le X \\ \pi(x) < \text{Li}(x)}} \frac{1}{x} \longrightarrow .99999973 \dots$$

as  $X \to \infty$ . That is, with the appropriate method of measuring,  $\pi(x) < \text{Li}(x)$  about 99.99973% of the time! No wonder that the first point at which  $\pi(x) > \text{Li}(x)$  is so far out.

This successful way of measuring things is called the *logarithmic measure* (because of the "normalizing factor"  $\ln X$ ). It appears in many contexts in mathematics and was even used in a related context by Wintner in 1941, but never quite in such an appealing and transparent way as by Rubinstein and Sarnak.

Their wonderful results are proved under highly plausible assumptions. They assume first that the Generalized Riemann Hypothesis holds (in other words, marvellous formulas analogous to (3) can be used to count primes of the form qn + a up to x), and second that the  $\gamma$ s that arise in these formulas—the imaginary parts of the zeros of the associated Dirichlet L-functions—are actually linearly independent over the rational numbers. It would be shocking if either of these assumptions were false, but it does seem unlikely that either one will be proved in the near future.

How do you prove such results? The proofs of the results that we have already mentioned, as well as those discussed in the next sections, are too technical to describe in full detail here. However, they do all depend on careful examination of the formula (3) and its analogues for the Mod q Races. The assumption of the Generalized Riemann Hypothesis ensures, in all the cases under consideration, that a formula of the type (3) exists in the first place. To analyze its value, we need to consider the sum on the right side of (3) and, in particular, the values of the various terms and how they interact: each term  $-2\sin(\gamma \ln x)/\gamma$  is a sine-wave that undulates regularly between  $-2/\gamma$  and  $2/\gamma$ . As we have seen when studying how such waves can combine to give approximations to a straight line, if the various values of  $\gamma$  can be chosen so that somehow the individual undulations can be synchronized, then the sum can accumulate into surprising shapes. This leads to the second assumption: if we assume that the waves cannot combine in some extraordinary way, then the sum should remain small and unsurprising. In other words, we would expect that a fair portion of the terms would be positive and a fair portion would be negative, so there would be significant cancellation. This is what is achieved by assuming that the  $\gamma$ s are linearly independent over the rational numbers. Under this second assumption, the values of the  $\sin(\gamma \ln x)$ -terms cannot be well synchronized for very many values of x, and we are able to establish results. In fact, we find that the smallest few  $\gamma$ s have the largest influence on the value of the sum

January 2006] PRIME NUMBER RACES 19

 $<sup>^{14}</sup>$ "Regularly," that is, if we consider  $\ln x$  to be the variable rather than x. In fact, this is really the reason that the "logarithmic measure" is most appropriate for our prime number counts.

(which is not surprising, since the term corresponding to  $\gamma$  has a factor of  $\gamma$  in the denominator).

Calculating precise numerical values for how often one prime number count is ahead of another is even more delicate. It is no longer enough to argue that the sum is "large" or "small"; we need to know exactly how often the sum in (3) is greater than -1/2 or less than -1/2, since that value is where the right-hand side switches between positive and negative. As it turns out, it is possible to calculate exactly how often this occurs if we use (traditional) Fourier analysis: we rewrite the sum of the waves in (3) in which the frequencies depend on the zeros of the Riemann zeta-function as a sum of "Fourier waves" whose frequencies depend on the numbers  $2\pi n$ . Although this is too cumbersome to give in a closed form, one can, with clever computational techniques, approximate its numerical value with great accuracy.

**Squares and nonsquares: Littlewood's method.** On several occasions we have encountered consequences of Littlewood's 1914 paper. <sup>15</sup> The method is robust enough to prove some fairly general results but not typically about one progression racing another. <sup>16</sup> Indeed, for any odd prime q let Team S be the set of primes that are congruent to a square modulo q, and let Team N be the rest of the primes. Using Littlewood's method one can show that each such team takes the lead infinitely often, <sup>17</sup> and the lead up to x can be as large as  $c\sqrt{x} \ln \ln \ln x / \ln x$  for some positive constant c that depends only on q. One example of this is in the q = 5 race, where S contains the primes with last digits 1 and 9 (as well as 5), so this is the Mod 10 Race again. Recall that we observed in the limited data in Tables 3 and 4 that Team N typically held the lead.

There are other races that can be analyzed by Littlewood's method, always involving partitioning the primes into two seemingly equal classes. In fact, there is at least one such race for every modulus q, and often more than one. When q is not a prime, however, the descriptions of the appropriate classes become more complicated.

More results from Rubinstein and Sarnak (1994). In a prime number race between two arithmetic progressions modulo q, when do we see a bias and when not? Is each arithmetic progression "in the lead" exactly 50% of the time (in the logarithmic measure) or not? More importantly perhaps, can we decide this before doing a difficult calculation? Earlier we saw that there "usually" seem to be more primes up to x of the form qn + b than of the form qn + a if a is a square modulo q and b is not. Indeed, under our two assumptions (that is, the Generalized Riemann Hypothesis and the linear independence of the relevant ys), Rubinstein and Sarnak proved that this is true: the logarithmic measure of the set of x for which there are more primes of the form qn + b up to x than of the form qn + a is strictly greater than 1/2, although always less than 1. In other words, any nonsquare is ahead of any square more than half the time, though not 100% of the time.

We can ask the same question when a and b are either both squares modulo q or both nonsquares modulo q. In this case, under the same assumptions, Rubinstein and Sarnak demonstrated that

$$\#\{\text{primes } qn + a < x\} > \#\{\text{primes } qn + b \le x\}$$

exactly half the time. As a matter of fact, they prove rather more than this. To describe their result, we need to define certain error terms related to these prime number counts

<sup>&</sup>lt;sup>15</sup>Which actually dealt only with the  $\pi(x)$  versus Li(x) race.

<sup>&</sup>lt;sup>16</sup>Though that was all we saw in the cases where q was small.

 $<sup>^{17}</sup>$ In other words, there are arbitrarily large x and y such that there are more primes in S than in N up to x, and there are more primes in N than in S up to y.

and describe what we mean by their "limiting distributions." As noted, the values of the prime counting function #{primes  $qn + a \le x$ } are all roughly equal as we vary over the integers a up to q that have no factor in common with q. In fact, we saw that the ratio of any two of them tended to 1 as  $x \to \infty$ . This implies that

$$\frac{\#\{\text{primes } qn + a \le x\}}{\pi(x)/\phi(q)} \to 1$$

as  $x \to \infty$ , where  $\pi(x) = \#\{\text{primes } \le x\}$  as before and  $\phi(q)$  is the number of positive integers a up to q for which  $\gcd(a, q) = 1$ . We have seen that it is natural to look at the difference in these quantities divided by  $\sqrt{x}/\ln x$ , so we define

Error 
$$(x; q, a) = \frac{\#\{\text{primes } qn + a \le x\} - \pi(x)/\phi(q)}{\sqrt{x}/\ln x}.$$

Rubinstein and Sarnak suggested that to study prime races between arithmetic progressions  $a \pmod{q}$  and  $b \pmod{q}$  properly, one should look at the distribution of values of the ordered pair

as x varies, this distribution again being defined with respect to the logarithmic measure. More concretely, given real numbers  $\alpha < \beta$  and  $\alpha' < \beta'$ , one might ask how often it is the case that  $\alpha \leq \operatorname{Error}(x;q,a) \leq \beta$  and  $\alpha' \leq \operatorname{Error}(x;q,b) \leq \beta'$ . This frequency is defined by the limit of integrals

$$\lim_{Y \to \infty} \frac{1}{\ln Y} \int_{\substack{0 \le y \le Y, \\ \text{Error}(y; q, a) \in [\alpha, \beta], \\ \text{Error}(y; q, b) \in [\alpha', \beta']}} \frac{dy}{y}$$

(a limit that they proved exists). Rubinstein and Sarnak established that if a and b are both squares or both nonsquares modulo q, then this distribution is symmetric, in the sense that

$$\alpha \leq \operatorname{Error}(x; q, a) \leq \beta, \quad \alpha' \leq \operatorname{Error}(x; q, b) \leq \beta'$$

happens as often as

$$\alpha' \leq \operatorname{Error}(x; q, a) \leq \beta', \quad \alpha \leq \operatorname{Error}(x; q, b) \leq \beta.$$

In other words, there is no sign of any bias, of any form, at all: the arithmetic progressions  $a \pmod{q}$  and  $b \pmod{q}$  are interchangeable in the limit.

This was all studied in much more generality. For example, one can ask about the twenty-four possible orderings of the four prime number counts

#{primes 
$$8n + 1 \le x$$
}, #{primes  $8n + 3 \le x$ },  
#{primes  $8n + 5 \le x$ }, #{primes  $8n + 7 \le x$ }.

Rubinstein and Sarnak showed that each ordering occurs for infinitely many values of x; in fact, each ordering occurs a positive proportion of the time (in the logarithmic measure). This can be generalized to all moduli q and to as many distinct arithmetic progressions  $a_1, \ldots, a_r \pmod{q}$  as one likes. That is, one can study the distribution of

$$(\text{Error}(x; q, a_1), \text{Error}(x; q, a_2), \dots, \text{Error}(x; q, a_r)).$$

Assuming only the Generalized Riemann Hypothesis, they prove that the distribution function  $^{18}$  for this vector of error terms exists. Assuming also the linear independence of the pertinent  $\gamma$ s over the rational numbers, they prove that for distinct  $a_1, \ldots, a_r \pmod{q}$ , none of which has any factors in common with q, the ordering

$$\#\{\text{primes }qn+a_1 \leq x\} < \#\{\text{primes }qn+a_2 \leq x\} < \cdots < \#\{\text{primes }qn+a_r \leq x\}$$

occurs for a positive proportion (under the logarithmic measure) of values x. They also proved that, for any fixed r, these proportions get increasingly close to 1/r! as q gets larger. It seems extremely unlikely that this proportion is usually exactly 1/r!, but we cannot prove that it is or isn't except in the following special situation.

Earlier we saw that the distribution function is symmetric when we have a two-progression race and the progressions are either both squares or both nonsquares modulo q. Surprisingly, Rubinstein and Sarnak showed that there is only one other situation in which the distribution function is symmetric no matter how we swap the variables with one another, namely, the race between three arithmetic progressions of the form

$$a \pmod{q}$$
,  $a\omega \pmod{q}$ ,  $a\omega^2 \pmod{q}$ ,

where  $\omega^3 \equiv 1 \pmod{q}$  but  $\omega \not\equiv 1 \pmod{q}$ . However, Rubinstein and Sarnak's result that the distribution function is not usually symmetric still leaves open the possibility that each ordering in a race occurs with the same frequency.<sup>19</sup>

In discussing Shanks's histogram of values of Error(x; 4, 3) - Error(x; 4, 1) for various values of x, we guessed that "the histogram will more and more resemble something like a bell-shaped curve centered at 1" as we take more data points. One perhaps surprising consequence of the work of Rubinstein and Sarnak is that this most obvious guess is not the correct one: although there is a distribution function, it will not be as simple and elegant as the classical "normal distribution" bell curve.

**4. WHAT RESEARCH IS HAPPENING RIGHT NOW?** After Littlewood's great (and, at the time, quite surprising) results in 1914, there was a lull in research in "comparative prime number theory" until the fifties and sixties. At that time, Littlewood's ideas were extended in several theoretical directions that were arguably suggested directly by Littlewood's work and by substantial calculations of Shanks, Hudson, and others. By the nineties, it appeared that most of what could be done in this subject had been done (and that much would never be done), although Kaczorowski was still proving some new results at this time.

In 1993, Giuliana Davidoff taught a senior-level undergraduate course at Mount Holyoke College in analytic number theory. Finding so many interested students, Professor Davidoff decided that she could run a fun "Research Experience for Undergraduates" (REU) that summer investigating prime number races. Along with students Caroline Osowski, Jennifer vanden Eynden, Yi Wang, and Nancy Wrinkle, she did some important calculations and proved several results that will be stated in section 5.

By chance, Davidoff met Sarnak on summer vacation. She described her REU project and how they were developing the computational approach of Stark to such problems. In an e-mail to the first-named author Sarnak wrote: "I was not familiar with this Chebyshev bias feature and became fascinated. In particular I was ... very interested to put a definite number as to the probability of  $\pi(x)$  beating Li(x)."

<sup>&</sup>lt;sup>18</sup>Defined by a certain limit of integrals, analogous to the limit a few lines earlier.

<sup>&</sup>lt;sup>19</sup>Since, for example, a function can be positive half the time without being symmetric.

Sarnak continued: "When I got back to Princeton I chatted with Fernando<sup>20</sup> about this ... and began to work on this. ... It was clear that many zeroes would have to be computed." Sarnak had previously discussed other questions on the distribution of prime numbers with a bright undergraduate, Mike Rubinstein. "Mike, who was looking for a senior thesis topic, got very involved in this and after a while he and I worked on the problem as collaborators and this led to our paper." This was quite an extraordinary senior thesis, as it became one of the most influential papers in recent analytic number theory. Subsequently Rubinstein went on to get his Ph.D. and has become one of the world's leading researchers in the computation of different types and aspects of zeta-functions.<sup>21</sup>

Soon thereafter, the second-named author read Rubinstein and Sarnak's paper and became interested in determining the "probabilities" for some of the three-way prime number races that Rubinstein and Sarnak's work did not address—for example, the race between the three contestants

#{primes 
$$8n + 3 \le x$$
}, #{primes  $8n + 5 \le x$ }, #{primes  $8n + 7 \le x$ }.

Note that none of these arithmetic progressions contains any squares.

With colleague Andrey Feuerverger at the University of Toronto,<sup>22</sup> he created a technique to determine the frequencies of the various orderings of contestants in a prime number race with more than two contestants. Unexpectedly, they found that the six orderings of the three contestants in the race just cited do not necessarily each happen one sixth of the time. In fact,

$$\#\{\text{primes } 8n + 3 \le x\} > \#\{\text{primes } 8n + 5 \le x\} > \#\{\text{primes } 8n + 7 \le x\}$$

holds for approximately 19.2801% of integers x (in the logarithmic measure), while

$$\#\{\text{primes } 8n + 5 \le x\} > \#\{\text{primes } 8n + 3 \le x\} > \#\{\text{primes } 8n + 7 \le x\}$$

holds for approximately 14.0772% of integers x (under appropriate assumptions).

This is strange, for in the race between primes of the form 8n + 3 and primes of the form 8n + 5 both contestants are in the lead half the time, yet if we look *only* at values of x for which both of these prime number counts are ahead of the count for primes of the form 8n + 7, then the 8n + 3 primes are more likely to be ahead!

More esoteric races. The first author's involvement in the topic of this paper came from an invitation to speak at an MAA meeting in Montgomery, Alabama, in 2001, which gave him an excuse to read up on this fascinating subject. A subsequent discussion with students led to the creation of a 2001–2002 summer VIGRE research group at the University of Georgia to investigate analogous questions about "twin prime races"—races that investigate how many pairs of primes differ by two or four or six or any fixed even number. In section 5, we present the work of a team of students at the University of Georgia who sought further data and tried to make predictions about such races.

<sup>&</sup>lt;sup>20</sup>Fernando Rodriguez-Villegas, now of the University of Texas at Austin, but then a Princeton postdoctoral fellow who had lots of computational experience.

<sup>&</sup>lt;sup>21</sup>Michael Rubinstein is now an assistant professor at the University of Waterloo.

<sup>&</sup>lt;sup>22</sup>Greg Martin was then a postdoctoral fellow at Toronto before becoming an assistant professor at the University of British Columbia.

There are results known that give asymptotics for the number of primes having certain properties. For example, when is 2 a cube modulo the prime p? It is easy to see that this is the case for all primes of the form 3n + 2, so we focus on the other primes. It is known that, asymptotically, 2 is a cube for one-third of the primes of the form 3n + 1. We thus ask whether, typically, slightly more or slightly less than one-third of the primes p = 3n + 1 have the property that 2 is a cube modulo p.

In his recent doctoral thesis at the University of British Columbia, Nathan  $Ng^{23}$  noted that this question can be answered using techniques similar to those of Rubinstein and Sarnak, since the count of these primes depends in an analogous way on the zeros of yet another type of L-function. Indeed, Ng observed that such results can be generalized to many cases in which we know the asymptotics for a set of primes that can be described by Galois theory.<sup>24</sup>

Ng gave the following nice example of his work. Power series like

$$q\prod_{n=1}^{\infty}(1-q^n)(1-q^{23n})=\sum_{n=1}^{\infty}a_nq^n$$

appear frequently in arithmetic geometry: this is an example of a *modular form*, and it has all sorts of seemingly miraculous properties (see Serre's book [23]). One such miracle is that for every prime p the value of  $a_p$  is 2, 0, or -1 and that the proportions of each are around 1/6, 1/2, and 1/3, respectively. Under the appropriate assumptions Ng showed that, in the logarithmic measure,

$$2\#\{p \le x, a_p = 0\} > 6\#\{p \le x, a_p = 2\}$$
 for  $\approx 98.30\%$  of the values of  $x$ ,  $2\#\{p \le x, a_p = 0\} > 3\#\{p \le x, a_p = -1\}$  for  $\approx 72.46\%$  of the values of  $x$ ,

and

$$3\#\{p \le x, a_p = -1\} > 6\#\{p \le x, a_p = 2\} \text{ for } \approx 95.70\% \text{ of the values of } x.$$

There are several other natural questions pertaining to prime number races that have been the subject of research over the last few years.

It can take a long time to take the lead. Although Team 1 does occasionally get ahead in the Mod 4 Race, it takes quite a while for this to happen. For instance, x is larger than 25,000 the first time Team 1 takes the lead and then only momentarily; the first time Team 1 sustains the lead over a longer interval occurs when x is larger than half a million. Similarly, in the Mod 3 Race, x is larger than half a trillion before Team 1 takes the lead. In the  $\pi(x)$  versus Li(x) race, we still do not know exactly when  $\pi(x)$  first grabs the lead, though the answer is definitely gigantic.

Another situation is where one team is ganged up on by the other teams. For instance, we saw that primes of the form 8n + 1 lag far behind primes of the forms 8n + 3, 8n + 5, or 8n + 7 (because all the odd squares, including squares of primes, are of the form 8n + 1, a heavy burden on Team 1). In fact, the first time that Team 1 even gets out of last place is beyond half a billion: x = 588,067,889 is the first time that there are more primes of the form 8n + 1 up to x than there are primes of

<sup>&</sup>lt;sup>23</sup>Nathan Ng is now an assistant professor at the University of Ottawa.

 $<sup>^{24}</sup>$ The L-functions in question are Artin L-functions, and the asymptotics for conjugacy classes under the appropriate Frobenius maps are obtained by Cebotarev's density theorem. Analogous results are proved under the assumption of holomorphy for these L-functions as well as the Riemann Hypothesis and linear independence over the rationals of their zeros.

the form 8n + 5. Moreover, x is roughly  $1.9282 \times 10^{14}$  before there are more primes of the form 8n + 1 up to x than there are primes of the form 8n + 7. Kaczorowski and, independently, Rubinstein and Sarnak showed that Team 1 runs in first place in this four-way race for a positive proportion of values of x; however, the first time this occurs is beyond  $10^{28}$ .

So why does it take so long for some competitors to get their turn in the lead? To understand this we need to examine the most "important" terms in formulas like (3), namely, the "1" term and the first few summands, those for which  $\gamma$  is small. Looking closely at formula (3), we see that these first few summands, which correspond to the nontrivial zeros of the Riemann zeta-function that are closest to the real axis, have  $\gamma$  approximately equal to 14.13, then 21.02, 25.01, 30.42, .... In particular, these summands are all less than 1/7 in absolute value, which is small relative to the "1" term. Even if we could find a value of x for which many of the initial terms  $\sin(\gamma \ln x)$  are close to -1, it would take at least the first twenty-one terms of the sum to be negative enough to compensate for the initial "1" term. Thus these values of x must be special in that many of the  $\sin(\gamma \ln x)$  terms must be close to -1 simultaneously.

If we look at the Mod q Race as q gets larger, it turns out that the relevant numbers  $\gamma$  become smaller (that is, the zeros of the appropriate Dirichlet L-functions lie closer to the real axis). As a result, changes in the lead happen sooner and more frequently.

However, tiny values of  $\gamma$  come with their own problems. For example, when q=163 the relevant sum has an especially small  $\gamma$ , namely,  $\gamma\approx 0.2029$ . This one summand has a large impact on the final answer since its denominator is so small. The first time  $\sin(\gamma \ln x)$  is close to -1 occurs when  $\gamma \ln x$  is close to  $3\pi/2$ , which corresponds to a value of x around twelve billion! And if that x doesn't work out because of the other terms, then the next such value is when  $\gamma \ln x$  is close to  $7\pi/2$ , which corresponds to  $x\approx 3.43\times 10^{23}$ . No wonder it can take a while to see the predicted effects!

**Sharing the lead.** In a race between two contestants who keep taking the lead from one another, there will be plenty of moments when the two contestants are tied. Reason: because there are arbitrarily large values of x for which

$$\#\{\text{primes } qn + a \le x\} > \#\{\text{primes } qn + b \le x\}$$

as well as arbitrarily large values for which

$$\#\{\text{primes } qn + a \le x\} < \#\{\text{primes } qn + b \le x\}$$

and because these counting functions take only integer values, there must be infinitely many integers x for which

$$\#\{\text{primes } qn + a \le x\} = \#\{\text{primes } qn + b \le x\}.$$

What about races with three or more contestants? Even if each of the contestants leads at some point, there seems to be no particular reason for all three of them to be tied at any point. So we ask: Do there exist infinitely many integers x for which

$$\#\{\text{primes } qn + a \le x\} = \#\{\text{primes } qn + b \le x\} = \#\{\text{primes } qn + c \le x\} = \cdots$$
?

Feuerverger and Martin conjecture that there *are* infinitely many such ties in a three-way Mod q Race, but *not* in a Mod q Race with four or more teams. Their compelling argument runs as follows: Consider the (k-1)-dimensional vector whose ith entry is the difference

$$\#\{\text{primes } qn + a_i \le x\} - \#\{\text{primes } qn + a_{i+1} \le x\}$$
 (5)

for i = 1, 2, ..., k - 1. Notice that the k counting functions #{primes  $qn + a_i \le x$ } are all tied with one another precisely if this (k - 1)-dimensional vector has the value (0, 0, ..., 0). As we let x increase, this vector changes each time x equals a prime number in one of the arithmetic progressions we are counting, changed by adding one of the vectors

$$(1,0,\ldots,0), (-1,1,0,\ldots,0),\ldots, (0,\ldots,0,-1,1,0,\ldots,0),\ldots, (0,\ldots,0,-1),$$

depending on whether the prime is of the form  $qn + a_1$  or  $qn + a_2$  or ...  $qn + a_k$ , respectively. The prime number theorem for arithmetic progressions tells us that each of these vectors is roughly equally likely to occur.

From this, Feuerverger and Martin suggest that the progress of the (k-1)-dimensional vector in (5) can be modelled by a "random walk" on the (k-1)-dimensional lattice generated by the vectors listed in (6). Now it is known that, with probability one, a random walk on a one- or two-dimensional lattice will return to the origin (indeed, will visit every lattice point) infinitely often but a random walk on a lattice of dimension three or greater will return to the origin only finitely often. This is the source of Feuerverger and Martin's conjecture, since the lattices of dimension one and two in this model correspond to prime number races with two and three contestants, respectively.

**Certain special symmetries.** Assuming the Generalized Riemann Hypothesis, Feuerverger and Martin proved that certain configurations

$$\#\{\text{primes } qn + a_1 \le x\} < \#\{\text{primes } qn + a_2 \le x\} < \dots < \#\{\text{primes } qn + a_r \le x\}$$

occur just as often<sup>25</sup> as certain other configurations

$$\#\{\text{primes } qn + b_1 \le x\} < \#\{\text{primes } qn + b_2 \le x\} < \dots < \#\{\text{primes } qn + b_r \le x\}$$

in the following situations:

- the  $a_i$ s and  $b_i$ s are inverses of each other modulo q; that is,  $a_i b_i \equiv 1 \pmod{q}$  for all i:
- the list of  $b_i$ s is just the reversal of the list of  $a_i$ s (that is,  $b_i = a_{r+1-i}$  for all i) and are either all squares modulo q or all nonsquares modulo q;
- there exists an integer m such that  $a_i \equiv mb_i \pmod{q}$  for each i, and in addition, one of the following holds: the  $a_i$ s are all squares modulo q, or for each i the two numbers  $a_i$  and  $b_i$  are either both squares modulo q or both nonsquares modulo q.

Probably the orderings appear with different frequencies if they are not related by some special symmetry of this type.

<sup>&</sup>lt;sup>25</sup>With respect to the logarithmic measure of the set of such values x.

And what if the Riemann Hypothesis is false? If the Generalized Riemann Hypothesis is false, it turns out to be easier to prove that #{primes  $qn + a \le x$ } > #{primes  $qn + b \le x$ } for a positive proportion<sup>26</sup> of x, since the "1" term in the formula analogous to (3) becomes irrelevant, and this was what caused the bias when we assumed the Generalized Riemann Hypothesis. However, whether one can prove that this happens 50% of the time is still in doubt. If one could prove this under the assumption that the Generalized Riemann Hypothesis were false, then we would have an unconditional proof that the Mod q Race between two squares or two nonsquares is always an even race (by combining such a proof with the work of Rubinstein and Sarnak).

The behavior of prime number races might be genuinely different if the Generalized Riemann Hypothesis does not hold. In 2001, Ford and Konyagin proved that if the Generalized Riemann Hypothesis is false—false in an absurdly convenient, yet feasible, way—then there are some orderings of the prime number counting functions that never occur.

To describe one of their constructions, we need to discuss a generalization of the Riemann zeta-function. Define  $\chi$  to be that function for which

$$\chi(5m) = 0, \chi(5m \pm 1) = \pm 1, \chi(5m \pm 2) = \pm i$$

for all integers m, and let  $L(s, \chi) = \sum_{n \ge 1} \chi(n)/n^s$  (this is another example of a Dirichlet L-function). Suppose that the Generalized Riemann Hypothesis is true ex-cept that  $L(s, \chi)$  has a single zero  $\sigma + i\gamma$  with  $\sigma > 1/2$  and  $\gamma \ge 0$  and that  $L(s, \bar{\chi})$  has a zero at  $\sigma - i\gamma$  as well (zeros always come in conjugate pairs). The formula analogous to (3) is

$$\frac{\#\{\text{primes } 5n + a \le x\} - \frac{1}{4}\pi(x)}{x^{\sigma}/\ln x} \approx -2\text{Re}\left(\chi(a)\frac{\cos(\gamma\log x) + i\sin(\gamma\log x)}{\sigma + i\gamma}\right)$$

when  $1 \le a \le 4$ . If we work this out explicitly, we see that

$$\frac{1}{2}(\sigma^2 + \gamma^2) \frac{\#\{\text{primes } 5n + 1 \le x\} - \frac{1}{4}\pi(x)}{x^{\sigma}/\ln x} \approx -\sigma \cos(\gamma \ln x) - \gamma \sin(\gamma \ln x),$$

$$\frac{1}{2}(\sigma^2 + \gamma^2) \frac{\#\{\text{primes } 5n + 2 \le x\} - \frac{1}{4}\pi(x)}{x^{\sigma}/\ln x} \approx \sigma \sin(\gamma \ln x) - \gamma \cos(\gamma \ln x),$$

$$\frac{1}{2}(\sigma^2 + \gamma^2) \frac{\#\{\text{primes } 5n + 3 \le x\} - \frac{1}{4}\pi(x)}{x^{\sigma}/\ln x} \approx -\sigma \sin(\gamma \ln x) + \gamma \cos(\gamma \ln x),$$

$$\frac{1}{2}(\sigma^2 + \gamma^2) \frac{\#\{\text{primes } 5n + 4 \le x\} - \frac{1}{4}\pi(x)}{x^{\sigma}/\ln x} \approx \sigma \cos(\gamma \ln x) + \gamma \sin(\gamma \ln x).$$

Amazingly, this implies that the configuration

#{primes 
$$5n + 3 \le x$$
} < #{primes  $5n + 2 \le x$ }  
< #{primes  $5n + 4 \le x$ } < #{primes  $5n + 1 \le x$ }

<sup>&</sup>lt;sup>26</sup>In the logarithmic measure.

cannot occur when x is sufficiently large! Why? The first inequality implies that

$$-\sigma \sin(\gamma \ln x) + \gamma \cos(\gamma \ln x) \lessapprox \sigma \sin(\gamma \ln x) - \gamma \cos(\gamma \ln x)$$

or, equivalently, that

$$0 \lesssim \sigma \sin(\gamma \ln x) - \gamma \cos(\gamma \ln x),$$

where the  $\lesssim$  symbol means that the inequality holds up to an error that goes to zero as x tends to infinity. Similarly, the third inequality implies that  $\sigma \cos(\gamma \ln x) + \gamma \sin(\gamma \ln x) \lesssim 0$ . The three-inequality configuration is therefore equivalent to

$$0 \lessapprox \sigma \sin(\gamma \ln x) - \gamma \cos(\gamma \ln x) \lessapprox \sigma \cos(\gamma \ln x) + \gamma \sin(\gamma \ln x) \lessapprox 0,$$

which implies that both

$$\sigma \sin(\gamma \ln x) - \gamma \cos(\gamma \ln x) \approx 0$$

and

$$\sigma \cos(\gamma \ln x) + \gamma \sin(\gamma \ln x) \approx 0.$$

However, multiplying by  $\sin(\gamma \ln x)$  and  $\cos(\gamma \ln x)$ , respectively, yields

$$\sigma \sin^2(\gamma \ln x) - \gamma \cos(\gamma \ln x) \sin(\gamma \ln x) \approx 0$$

and

$$\sigma \cos^2(\gamma \ln x) + \gamma \cos(\gamma \ln x) \sin(\gamma \ln x) \approx 0.$$

Adding these together yields

$$\sigma = \sigma \sin^2(\gamma \ln x) + \sigma \cos^2(\gamma \ln x) \approx 0,$$

which is ridiculous: it would imply that  $\sigma$  tends to 0 as x goes to infinity, yet we know that  $\sigma > 1/2!$ 

Ford and Konyagin proved more. For any three arithmetic progressions modulo q there is a feasible (but equally unlikely) way to prescribe Generalized-Riemann-Hypothesis-violating zeros of the appropriate Dirichlet L-functions that would cause one of the six orderings of the three arithmetic progressions not to occur beyond a certain x-value. Moreover, the zeros in these configurations can be placed arbitrarily far from the real axis, which implies that there is no way for us to rule out such a possibility by a finite computation. It seems that their method can be extended to show that certain races between just two arithmetic progressions keep the same leader from some point onwards, provided there is another technically feasible, but rather unlikely, contradiction to the Generalized Riemann Hypothesis. In summary, their results seem to indicate that it will be very difficult to obtain definitive results independent of any unproved hypothesis.

#### 5. UNDERGRADUATE RESEARCH PROJECTS.

The Mount Holyoke College REU. This program consisted of students Caroline Osowski, Jennifer vanden Eynden, Yi Wang, and Nancy Wrinkle, led by Giuliana Davidoff, who describes the experience:

In my senior class in analytic number theory, I had asked students to collect data on various pertinent questions so as to conjecture a forthcoming theorem and then to report their results to the whole class. Having seen many examples where the theorems matched the initial experimental evidence, I asked them to collect data on the Mod 4 Race and then surprised them with Littlewood's theorem. Next we decided to investigate the Mod 3, 5, 7, and 11 Races, in particular whether Team N, the set of primes that are not congruent to squares modulo q, consistently leads over Team S, the set of primes that are congruent to squares modulo q. The results found were intriguingly different from one modulus to another, so we decided to study this during the upcoming summer REU program.

The students began by tracking down anything in the existing literature on sign changes and posting an appeal on a number theory website. Within days we had received a generous response from Andrew Odlyzko, who pointed us to relevant data of Robert Rumely. This allowed us to begin our own work in earnest.

We were most fascinated by a 1971 paper of Harold Stark [25], in which he suggested a method to study prime races between primes from any two given arithmetic progressions. Back then, there was no general procedure known to prove that each team took the lead infinitely often in the race between the primes of the form qn + a and the primes of the form qn + b, where a is a square modulo q and b is not. Stark's results thus pertained to the first case not covered by the prior work of Littlewood [18] and of Knapowski and Turán [16], [17]. As he himself pointed out, it seemed particularly difficult to show that qn + a leads infinitely often, even in the case of primes of the form 5n + 4 racing against primes of the form 5n + 2.

Stark rephrased the problem in terms of two auxiliary functions (which are complicated expressions, analogous to (3), given in terms of zeros of various Dirichlet *L*-functions) and, in doing so, created a beautiful setting in which he obtained a theorem from a numerical calculation. In this manner he was able to show that

$$\#\{\text{primes } 5n + 4 \le x\} > \#\{\text{primes } 5n + 2 \le x\}$$

for arbitrarily large values of x, assuming the Generalized Riemann Hypothesis. In fact he proved this with an assumption weaker than the Generalized Riemann Hypothesis: one needs only that the Dirichlet L-functions associated with this race have no real zeros in the interval (1/2, 1).

The REU group began by making a detailed numerical study of Stark's formula (for his Mod 5 Race) in order to appreciate how his complicated expressions vary with the actual numbers of primes: we found that there are very good correlations, though a little less so when we used fewer zeros to approximate the formula analogous to the right-hand side of (3).

Using Stark's results and our own numerical calculations, we were able to prove the by now expected result in the first cases not treated by him [6]:

**Theorem.** Assume that Dirichlet L-functions have no real zeros in the interval (1/2, 1). For a = 1, 2, or 4 (the squares modulo 7) and b = 3, 5, or 6 (the non-squares modulo 7) there are arbitrarily large values of x for which

$$\#\{\text{primes } 7n + a \le x\} > \#\{\text{primes } 7n + b \le x\}.$$

In fact, there exists a positive constant c such that there are arbitrarily large values of x for which

$$\#\{\text{primes } 7n + a \le x\} - \#\{\text{primes } 7n + b \le x\} > c\sqrt{x}/\log x.$$

The proof of the theorem is based on calculations of Stark's formula using available tables of zeros of Dirichlet L-functions. We could have perhaps gone on to settle this question about races, one prime modulus at a time.

However, the question that initially interested us was whether Team S takes the lead over Team N for arbitrarily large x. To study this we had to modify Stark's formulas appropriately: this time we found that the formulas involve only the zeros of the Dirichlet L-function

$$\sum_{n\geq 1} \frac{(n/q)}{n^s},\tag{7}$$

where (n/q) = 1 if n is a square modulo q, (n/q) = 0 if q divides n, and (n/q) = -1 if n is not a square mod q.

We found the same remarkable correlations between the actual count of primes and our approximation. Had the summer not ended, we would surely have proved that the lead changes hands infinitely often in this Mod 7 race.

I was later able to go on and prove [7] that the lead changes hands infinitely often in the Team S vs. Team N race for any modulus q, assuming a weak version of the Generalized Riemann Hypothesis. One needs to assume only that any real zero of the Dirichlet L-function (7) lies to the left of the least upper bound of the real parts of the complex zeros (which holds, in particular, when the Dirichlet L-function has no real zeros).

The University of Georgia VIGRE. This research group consisted of students Michael Beck, Zubeyir Cinkir, Brian Lawler, Eric Pine, Paul Pollack, Charles Pooh, and Michael Guy (who describes their findings in this subsection), with postdoctoral mentor Jim Solazzo.

For any even number 2k we believe that there are infinitely many integers n for which both n and n + 2k are prime. When 2k = 2, this is the famous *Twin Prime Conjecture*. At present, we cannot prove that there are infinitely many "prime pairs" n and n + 2k for any value of 2k whatsoever. Nonetheless, we can predict how many there should be. The following conjecture as to how many such pairs there are up to x is due, essentially, to Hardy and Littlewood [12]:

**The Hardy-Littlewood Conjecture.** Let k be a positive integer, and let  $\pi_{2k}(x)$  be the number of prime pairs (p, p + 2k) with  $p \le x$ . Then

$$\pi_{2k}(x) \sim 2C_2 \prod_{p|k,p>2} \left(\frac{p-1}{p-2}\right) \cdot \operatorname{Li}_2(x),$$

where

$$C_2 = \prod_{p>2} \left(1 - \frac{1}{(p-1)^2}\right)$$

and

$$\operatorname{Li}_{2}(x) = \int_{2}^{x} \frac{dx}{(\log x)^{2}}.$$

We decided to investigate this problem by collecting and analyzing data. Our program found pairs of primes using a modified sieve of Eratosthenes and then counted them. Some of the initial data is collected in Table 8.

**Table 8.**  $\pi_{2k}(x)$  is the number of prime pairs (p, p + 2k) with  $p \le x$ .

| X               | $\pi_2(X)$    | $\pi_4(X)$    | $\pi_6(X)$    | $\pi_8(X)$    | $\pi_{10}(X)$ |
|-----------------|---------------|---------------|---------------|---------------|---------------|
| 10 <sup>3</sup> | 35            | 41            | 74            | 38            | 51            |
| $10^{4}$        | 205           | 203           | 411           | 208           | 270           |
| $10^{5}$        | 1,224         | 1,216         | 2,447         | 1,260         | 1,624         |
| $10^{6}$        | 8,169         | 8,144         | 16,386        | 8,242         | 10,934        |
| $10^{7}$        | 58,980        | 58,622        | 117,207       | 58,595        | 78,211        |
| $10^{8}$        | 440,312       | 440,258       | 879,908       | 439,908       | 586,811       |
| $10^{9}$        | 3,424,506     | 3,424,680     | 6,849,047     | 3,426,124     | 4,567,691     |
| $10^{10}$       | 27,412,679    | 27,409,999    | 54,818,296    | 27,411,508    | 36,548,839    |
| $10^{11}$       | 224,376,048   | 224,373,161   | 448,725,003   | 224,365,334   | 299,140,330   |
| $10^{12}$       | 1,870,585,220 | 1,870,585,459 | 3,741,217,498 | 1,870,580,394 | 2,494,056,601 |

Notice that the counts for 2k=2, 4, and 8 are very close. We graphed the data for each value of  $2k \le 30$ , noticing that  $\pi_{2k}(x)$  and  $\pi_{2\ell}(x)$  are close if the prime factors of 2k and of  $2\ell$  are the same. Indeed, Hardy and Littlewood's conjecture predicts that  $\pi_{2k}(x) \sim \pi_{2\ell}(x)$  in these circumstances, so we felt it would be interesting to study this "twin-prime race."

If we wish to compare  $\pi_2(x)$  and  $\pi_6(x)$ , then it makes sense to "renormalize" so that the predictions of Hardy and Littlewood are the same for both. In other words, the conjecture predicts that  $\pi_6(x)/2$  should be approximately  $\pi_2(x)$ , so it makes sense to compare these two quantities. More generally, we define

$$\pi'_{2k}(X) = \pi_{2k}(X) \cdot \prod_{p|k, p > 2} \left(\frac{p-2}{p-1}\right) \qquad (k \ge 1), \qquad \pi_{HL}(X) = 2C_2 \cdot \text{Li}_2(X).$$

Hardy and Littlewood's conjecture predicts that  $\pi'_{2k}(X) \sim \pi_{HL}(X)$  for all k, so we have tabulated their difference (Table 9):

Table 9. The renormalized twin prime race.

| X                       | $\pi_{HL}(X)$ | $\pi_2' - \pi_{HL}$ | $\pi_4' - \pi_{HL}$ | $\pi_6' - \pi_{HL}$ | $\pi_8' - \pi_{HL}$ | $\pi'_{10}-\pi_{HL}$ |
|-------------------------|---------------|---------------------|---------------------|---------------------|---------------------|----------------------|
| $\frac{10^{3}}{10^{3}}$ | 45            | -10                 | -4                  | -8                  | -7                  |                      |
| $10^{4}$                | 214           | -9                  | -11                 | -9                  | -6                  | -12                  |
| $10^{5}$                | 1,248         | -24                 | -32                 | -25                 | 12                  | -30                  |
| $10^{6}$                | 8,248         | <b>-79</b>          | -104                | -55                 | -6                  | -48                  |
| $10^{7}$                | 58,753        | 227                 | -131                | -150                | -158                | -95                  |
| $10^{8}$                | 440,367       | -55                 | -109                | -413                | -459                | -259                 |
| $10^{9}$                | 3,425,308     | -802                | -628                | -785                | 816                 | 460                  |
| $10^{10}$               | 27,411,416    | 1,263               | -1,417              | 2,268               | 92                  | 213                  |
| $10^{11}$               | 224,368,866   | 7,182               | 4,295               | -6,365              | -3,532              | -13,619              |
| $10^{12}$               | 1,870,559,881 | 25,339              | 25,578              | 48,868              | 20,513              | -17,430              |

What a remarkable fit! It looks like  $|\pi'_{2k}(x) - \pi_{HL}(x)|$  is usually well less than  $\sqrt{x}$ . In fact, we collected data for  $k = 1, 2, \ldots, 50$  in this range of x, and this prediction seems always to be very good.

However, this is a paper about prime races, and we wanted to investigate further whether there are any particular winners or losers to this race. At the beginning of our investigation, we seemed to have spotted what we thought were winners and losers in the race. It appeared that the pairs (p, p + 60) and (p, p + 80) were ahead of the other

pairs with the same prime divisors, based on data up to  $5 \cdot 10^9$ . On the other hand, after counting up to  $10^{12}$  they were no longer regularly the winners. Similarly, several prime pairs were consistently the losers at the start of the prime twin race, but after a while there were no consistent losers. As an interesting tidbit, our program noted that there were 14,455 changes in first place between  $10^3$  and  $10^9$ !

In the end, this appears to be a race in which there are no particular winners or losers, and still lots of unanswered questions. The main problem in analyzing these prime pairs races is that we have no idea what formula similar to (3) would count prime pairs as a sum of nice "waves."

**ACKNOWLEDGMENTS.** The section "Doing the Wave" was inspired by Enrico Bombieri's delicious article [4]. We thank Carter Bays, Kevin Ford, Richard Hudson, and Nathan Ng for making available parts of their works that have not appeared in print. We also thank Guiliana Davidoff and Michael Guy for preparing the two parts of section 5.

#### REFERENCES

- 1. C. Bays and R.H. Hudson, Details of the first region of integers x with  $\pi_{3,2}(x) < \pi_{3,1}(x)$ , *Math. Comp.* **32** (1978) 571–576.
- Zeros of Dirichlet L-functions and irregularities in the distribution of primes, Math. Comp. 69
  (2000) 861–866.
- 3. —, A new bound for the smallest x with  $\pi(x) > \text{Li}(x)$ , Math. Comp. **69** (2000) 1285–1296.
- 4. E. Bombieri, Prime Territory: Exploring the infinite landscape at the base of the number system, *The Sciences* **32** (5) (1992) 30–36.
- 5. H. Davenport, Multiplicative Number Theory, Springer-Verlag, Berlin, 1980.
- 6. G. Davidoff, C. Osowski, J. vanden Eynden, Yi Wang, and N. Wrinkle, Extensions of some results of Harold Stark on comparative prime number theory (to appear).
- 7. G. Davidoff, A generalization of Littlewood's theorem (to appear).
- 8. A. Feuerverger and G. Martin, Biases in the Shanks-Rényi prime number race, *Experiment. Math.* **9** (2000) 535–570.
- K. Ford and S. Konyagin, The prime number race and zeros of Dirichlet L-functions off the critical line, Duke Math. J. 113 (2002) 313–330.
- The prime number race and zeros of Dirichlet L-functions off the critical line, II, Bonner Mathematische Schriften, vol. 360, D. R. Heath-Brown and B. Z. Moroz, eds., Bonn, 2003.
- 11. R. K. Guy, The strong law of small numbers, this MONTHLY 95 (1988) 697–712.
- G. H. Hardy and J. E. Littlewood, Some problems of Partitio Numerorum III: On the expression of a number as a sum of primes, Acta Math. 44 (1922) 1–70.
- R. H. Hudson, A common combinatorial principle underlies Riemann's formula, the Chebyshev phenomenon, and other subtle effects in comparative prime number theory. I, *J. Reine Angew. Math.* 313 (1980) 133–150.
- 14. J. Kaczorowski, On the Shanks-Rényi race problem, Acta Arith. 74 (1996) 31–46.
- 15. ——, On the distribution of primes (mod 4), *Analysis* **15** (1995) 159–171.
- S. Knapowski and P. Turán, Comparative prime-number theory, I-III, Acta Math. Acad. Sci. Hungar. 13 (1962) 299–364.
- 17. ———, Comparative prime-number theory, IV-VIII, Acta Math. Acad. Sci. Hungar. 14 (1963) 31–250.
- 18. J. E. Littlewood, Distribution des nombres premiers, C. R. Acad. Sci. Paris 158 (1914) 1869–1872.
- 19. G. Martin, Asymmetries in the Shanks-Rényi prime number race, Millennial Conference on Number Theory (Urbana, Illinois) (to appear).
- N. Ng, Limiting Distributions and Zeros of Artin L-Functions, Ph.D. thesis, University of British Columbia, 2000.
- 21. M. Rubinstein and P. Sarnak, Chebyshev's bias, Experiment. Math. 3 (1994) 173–197.
- 22. P. Sarnak, unpublished correspondence.
- 23. J.-P. Serre, A Course in Arithmetic, Springer-Verlag, Berlin, 1973.
- 24. D. Shanks, Quadratic residues and the distribution of primes, Math. Comp. 13 (1959) 272–284.
- 25. H. M. Stark, A problem in comparative prime number theory, Acta. Arith. 68 (1971) 311-320.
- E. C. Titchmarsh, The Theory of the Riemann Zeta-Function, 2nd ed., Oxford University Press, New York, 1986.
- 27. A. Winter, On the distribution function of the remainder term of the prime number theorem, *Amer. J. Math.* **63** (1941) 233–248.

ANDREW GRANVILLE was the Barrow Professor of Mathematics at the University of Georgia before moving, in 2002, to a Canadian Research Chair in number theory at the Université de Montréal. His awards include the Presidential Faculty Fellowship in mathematics (from President Clinton) in 1994 and the 1995 Hasse Prize of the MAA. He was an invited speaker at the ICM (Zurich, 1994) and a plenary speaker at the Annual Joint Meetings of 1996 and 2002. He helped create the questions for the MAA's Putnam Exam from 1999 to 2002, and he has served on the scientific advisory panels of MSRI and of the Fields Institute, as well as on prize selection committees, such as for the 2005 Cole Prize.

Départment de Mathématiques et Statistique, Université de Montréal, CP 6128 succ Centre-Ville, Montréal, QC H3C 3J7, Canada

andrew@dms.umontreal.ca

**GREG MARTIN** grew up in Spring, Texas, and attended Stanford University as an undergraduate, receiving his bachelor's degree in 1992. He completed his doctorate in analytic number theory at the University of Michigan in 1997 under the supervision of Trevor Wooley and Hugh Montgomery (and thus may be the only person to have two Salem Prize winners as advisors). After being a member of the Institute for Advanced Study and a postdoctoral fellow at the University of Toronto, he took a faculty position at the University of British Columbia in 2001. In addition to playing ultimate and climbing rocks, he is also an avid singer, enjoying both collegiate *a cappella* and classical music.

Department of Mathematics, University of British Columbia, Room 121, 1984 Mathematics Road, Vancouver, B.C., Canada V6T 1Z2 gerg@math.ubc.ca

"I'm at a point where I'm not sure Riemann was right, in the case of some local curvatures."

"The immortal Riemann of Riemann surfaces? You're going to refute him? Baby, you're too much."

"He wouldn't mind. He was a saint, of sorts. His father was a Lutheran pastor. He himself died at the age of thirty-nine, of tuberculosis. He left behind note-books and papers full of ideas he hadn't had time to publish. The whole universe, you know, is a kind of Riemann surface, according to general relativity."

—John Updike, *Villages*, Alfred A. Knopf, New York, 2004, pp. 98–99; submitted by Henry Ricardo, Medgar Evers College (CUNY)

January 2006] PRIME NUMBER RACES 33